SPECIFICATIONS

Model		RZ-JHE18Y	RZ-GHE18Y
Image			
Color		Brown Gold	Red
Capacity (L)		1.8 10 cups	1.8 10 cups
Maximum Amount of Rice (Measurement Cups)			
Mode	Auto Recipe	•	-
	Jasmine Rice	•	•
	Japanese Rice	•	•
	White Rice	•	•
	Brown Rice	•	•
	Sticky Rice	•	•
	Mixed Rice	•	•
	Porridge (Thick/Thin)	•	•
	Brown Rice Porridge	•	•
	Bread	•	•
	Cake	•	•
	Steam	•	•
	Sticky Rice Steam	•	•
	Slow Cook		High / Low
Inner Pot		High / Low Carbon Fluorine Coating	Carbon Fluorine Coating
	Outer Side	Anti-rust Coating	Anti-rust Coating
			Anti-rust Coating
	Non-Stick Material Coating	0.0	
	Inner Pot Thickness (mm)	3.6	2.3
Timor	Handle	001	- 00h - 50i
Timer	Clock Timer	~ 23hr 50min	~ 23hr 50min
	Slow Cook Timer	1hr ∼ 12hr 30min	1hr ~ 12hr 30min
	Porridge Timer	•	•
	Rapid Rice Cooking Program*	Rapid Eco	Rapid Eco
Usability	Removable Steam Cap	Covered with Stainless	Covered with Stainless
	Removable Inner Lid	•	•
	Bright Water Level Indicator	•	•
	Big Steam Basket	•	•
	Steam Tray	•	•
	Auto Recipe Cookbook	•	_
	Auto Recipe List	•	-
	Melody	•	•
	Accessories	Measuring Cup / Rice Scoop / Rice Scoop Holder	Measuring Cup / Rice Scoop / Rice Scoop Holder
Technical Specs	Cooking Power (W)	1,300	1,300
	Warming Power (Wh)	42	42
	Weight (Net, kg)	5.7	5.3
	Dimensions (WxDxH, cm) (approx.)	29×39×21	29×39×21
	RoHS		•
		IEC60225 2 15	IEC60225 2 15
	IEC	IEC60335-2-15	IEC60335-2-15

^{*} Rapid cooking applies to (1) Jasmine rice, (2) Japanese rice, and (3) White rice



Thermal Fuse

Prevent electrical short circuit by automatically disconnecting power when abnormally high temperature is detected.



ROHS Compliant

COMPLIANT

Completely free from all prohibited, harmful materials, with optimal environmental friendliness.











IH & Inverter

Eco-technologies ensure energy-saving and eliminate harmful materials while new high-performance features enhance everyday life!

IH & Inverter-Ultimate Rice Cooker Technology

Japanese induction heating (IH) is the most advanced heating technology for rice cookers. IH produces magnetic forces that generate heat in the pot itself to yield rice that's fluffy and has a uniform texture and delicious taste.



Advanced IH Technology

IH Type

Inner pot heats up on its own due to magnetic forces. Rice is cooked more evenly.



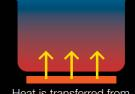
Inner pot conducts electricity from magnetic forces, producing its own heat.



Rice cooks evenly.

Conventional Microcomputer Type

Cooks with heat conducted from the heater. Rice tends to be cooked unevenly.



Heat is transferred from a heating device to the inner pot.



Rice cooks less evenly

Rapid Eco Course

The combination of Hitachi's IH and inverter technology enables rapid cooking that yields delicious rice with just the right texture, all while reducing energy use.

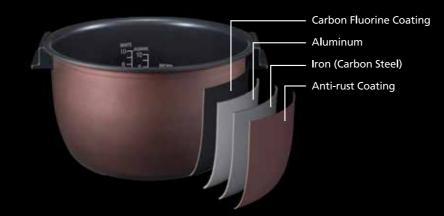




IH Rice Cooker RZ-JHE18Y

3.6mm **Thick Iron Pot**

Because iron is a material that efficiently generates heat, it maximizes the potential of induction heating. The heat from the iron is rapidly transmitted to the highly conductive aluminum. Thanks to the pot's 3.6mm thickness, heat is transmitted uniformly to cook rice evenly. The pot also retains heat exceptionally well to further ensure delicious, fluffy rice.

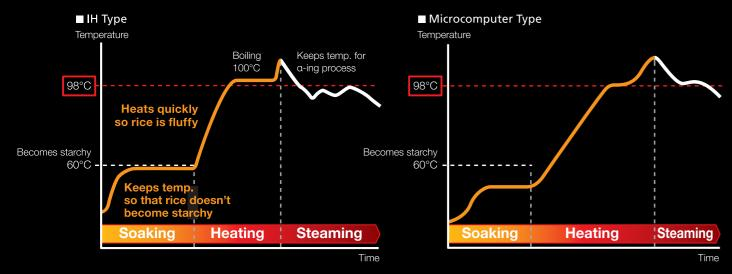


High Power

Inverter control enables fine adjustment of heating power for delicious results

Comparison of Temperature Curve Inside of the Pot During Cooking

Compared to a conventional microcomputer type, with an IH rice cooker heating can be controlled with much more precision, making it ideal for cooking rice in a delicious way. When the rice is soaking, it can be kept at the optimum temperature to enable it to efficiently absorb water. An IH rice cooker is able to start cooking rice with high efficiency and high 1300W heating power immediately after the optimum soaking time.





Auto Recipe Mode

The Auto Recipe Mode lets you choose from 40 recipes in the cookbook. Cooking your favorite dishes is easier than ever!



Cookbook¹

contains six recipes for dishes made using instead of the Auto Recipe Mode.



Auto Recipe List

A simple, water-resistant recipe list is also provided. You can leave it next to the rice cooker for easy checking of recipe numbers.



Various Rice Modes

Different modes and water level indications ensure the best results with the type of rice you're cooking.



Various Cooking Modes

The range of modes also includes the healthy Steam and Slow Cook modes. Now you have an even bigger choice of ways to cook.



Easy to Use

Large, easy-to-read display



Select a recipe number, press the Cook button and your chosen dish is cooked automatically

rice that's been kept warm.

Often-used buttons are large and located in the center. The large letters are also easy to see,



Handles for easy taking out

Bright Water Level Indicator





Big Steam Basket



RZ-JHE18Y (1.8L)

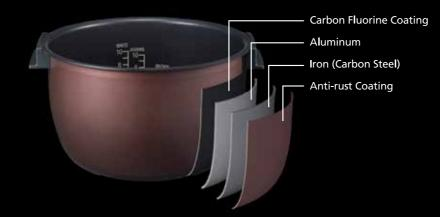
Features

- •Auto Recipe Mode : 40 Recipes
- •Auto Recipe Cookbook/List
- •Multiple Cooking Modes: 14 Cooking Modes
- Big Steam Basket Steam Tray
- ●3.6mm Thick Iron Pot Removable Inner Lid

IH Rice Cooker RZ-GHE18Y

2.3mm **Thick Iron Pot**

Because iron is a material that efficiently generates heat, it maximizes the potential of induction heating. The heat from the iron is rapidly transmitted to the highly conductive aluminum. Thanks to the pot's 2.3mm thickness, heat is transmitted uniformly to cook rice evenly. The pot also retains heat exceptionally well to further ensure delicious, fluffy rice.

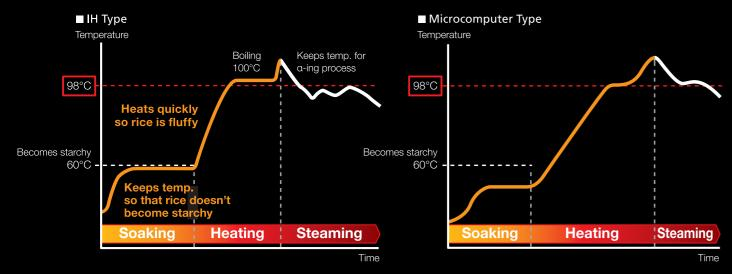


High Power

Inverter control enables fine adjustment of heating power for delicious results

Comparison of Temperature Curve Inside of the Pot During Cooking

Compared to a conventional microcomputer type, with an IH rice cooker heating can be controlled with much more precision, making it ideal for cooking rice in a delicious way. When the rice is soaking, it can be kept at the optimum temperature to enable it to efficiently absorb water. An IH rice cooker is able to start cooking rice with high efficiency and high 1300W heating power immediately after the optimum soaking time.

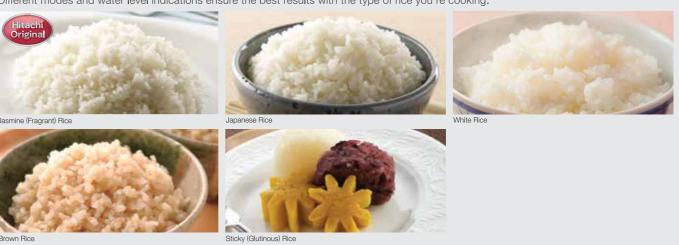




Multiple Cooking Modes

Various Rice Modes

Different modes and water level indications ensure the best results with the type of rice you're cooking.



Various Cooking Modes

The range of modes also includes the healthy Steam and Slow Cook modes. Now you have an even bigger choice of ways to cook,



Easy to Use

Large, easy-to-read display



Cook button lets you select slow cooking with a touch.

-Direct Slow

Press Reheat to heat up rice that's been kept warm.

Often-used buttons are large and located in the center. The large letters are also easy to see,



Handles for easy taking out





Big Steam Basket





RZ-GHE18Y (1.8L)

Features

- •Multiple Cooking Modes : 13 Cooking Modes Big Steam Basket
- Steam Tray
- ●2,3mm Thick Iron Pot
- Removable Inner Lid